

Free to Use: Digital Skills Charts and Graphs

Spring 2023



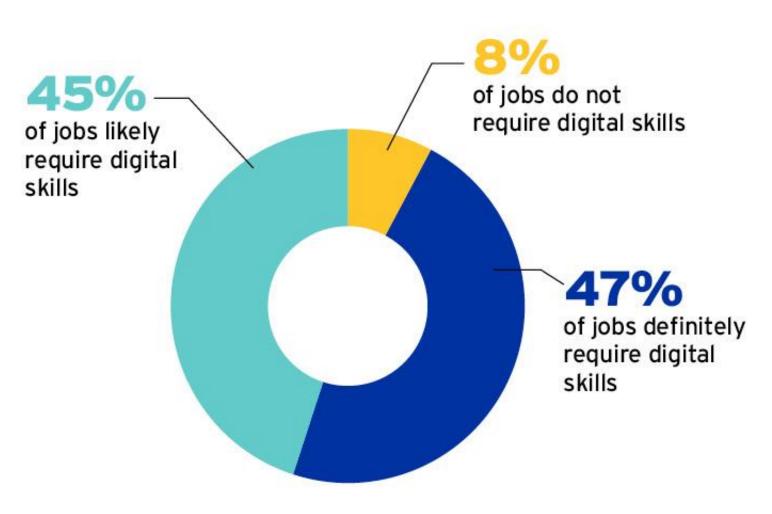
We encourage you to borrow these charts, graphs, and shareables

- ➤As your organization advocates for digital skills, you may find it useful to borrow these free images to use in your presentations, proposals, or comments
- >Please credit "Source: National Skills Coalition" if you use them
- Need other sizes? These images are sized for Facebook or PowerPoint; we also have versions for Twitter and LinkedIn. Email <u>amandabs@nationalskillscoalition.org</u> to request access.



General infographics about digital skills

ACROSS INDUSTRIES, 92% **OF JOBS** REQUIRE DIGITAL SKILLS





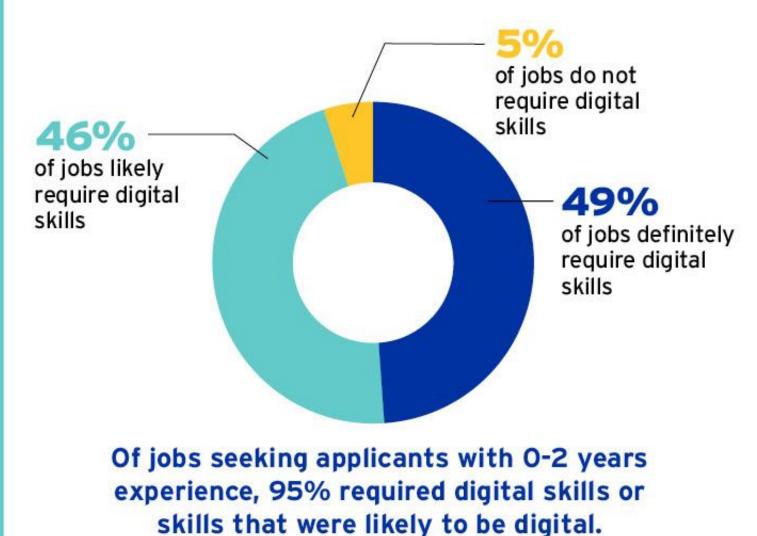
Nearly one-third of the U.S. workforce doesn't possess foundational digital skills.

Specifically, 13 percent have no digital skills and 18 percent have very limited skills. 1 1 3 1 3 3 3 3





Businesses need ENTRY-LEVEL WORKERS to have digital skills

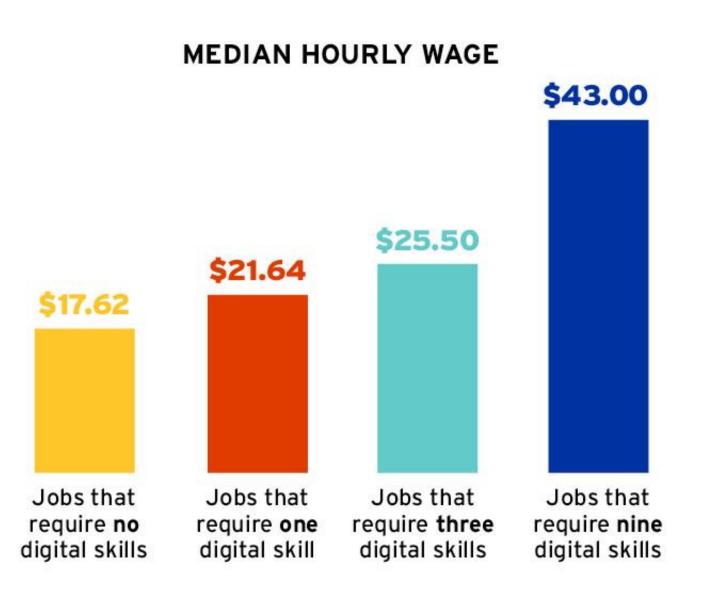






Digital skills & economic impact







On average, jobs requiring a digital skill pay 23% MORE than those that do not.



Income with **no** digital skill required Income with one digital skill required



DIGITAL SKILLS CAN HELP WORKERS EARN 23% MORE...





...WHICH INCREASES THEIR CONTRIBUTIONS TO STATE AND LOCAL ECONOMIES.

CLOSING THE DIGITAL SKILL DIVIDE HAS REAL **PAYOFF FOR** BUSINESSES

Providing workers with upskilling opportunities can help retention and save businesses **\$25,000-\$78,000** in turnover costs per employee



Cited in Closing the Digital Skill Divide (NSC/Federal Reserve Bank of Atlanta, 2023).





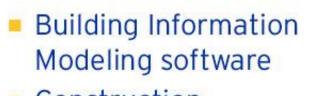
Digital skill demand by industry

The CONSTRUCTION INDUSTRY has a growing demand for DIGITAL SKILLS

39%

% of jobs that require digital skills % of jobs that require or *likely* require digital skills

Source: NSC/Federal Reserve Bank of Atlanta analysis of 2021 job postings. Full report: Closing the Digital Skill Divide.

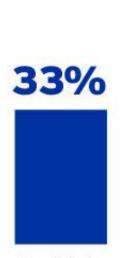


EXAMPLES INCLUDE:

- Construction management software
- Enterprise Resource Planning software
- AutoCAD
- Robotics





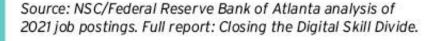


% of jobs that require digital skills % of jobs that require or *likely* require digital skills

95%



- Electronic health records
- Radiologic technology
- Information security
- Dental practice management software





The MANUFACTURING INDUSTRY has a strong demand for DIGITAL SKILLS



% of jobs that require digital skills % of jobs that require or *likely* require digital skills

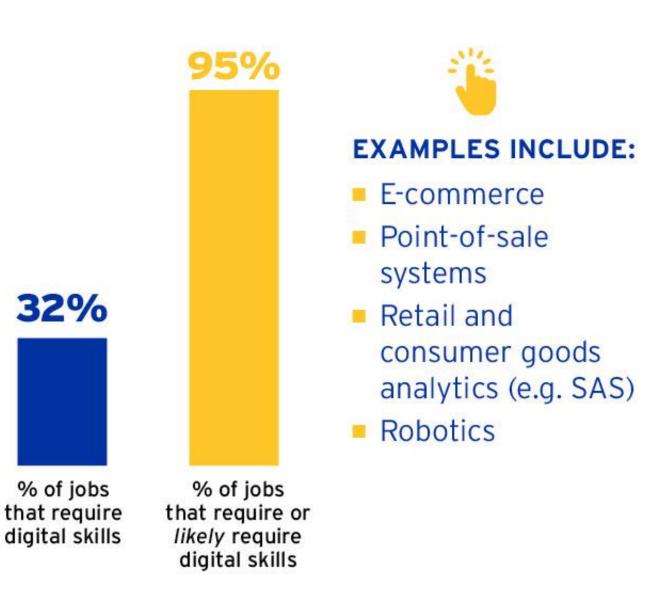
93%



- Enterprise resource planning software
- Human-machine interface
- Robotics
- Computer Numerical Control
- Programmable Logic Controller












The need for digital skills policies



Upskilling for Every Worker in Every Workplace.


Technology is impacting different industries and occupations in different ways. We must empower every worker with industry- and occupational-specific digital skills to adapt and advance in their careers.



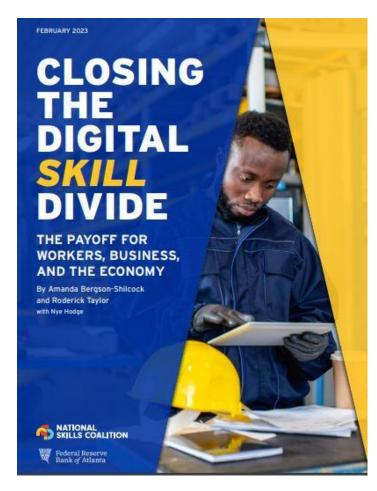




84% of voters want policymakers to expand access to digital learning and increase digital skills.



Want to see the full report these infographics come from?



https://tinyurl.com/DigitalSkillDivide



For more information



Amanda Bergson-Shilcock, Senior Fellow amandabs@nationalskillscoalition.org

National Skills Coalition

Website: <u>https://nationalskillscoalition.org/</u> Social media: @SkillsCoalition